

Approved by:
Checked by:
Issued by:

# **SPECIFICATION**

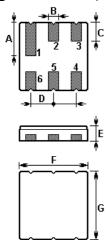
PRODUCT: SAW RESONATOR

MODEL: HR433.92D DCC6

HOPE MICROELECTRONICS CO.,LIMITED

The HR433.92D is a true one-port, surface-acoustic-wave (**SAW**) resonator in a surface-mount ceramic **DCC6** case. It provides reliable, fundamental-mode, quartz frequency stabilization i.e. in transmitters or local oscillators operating at **433.920** MHz.

#### 1.Package Dimension (DCC6)



Pin	Configuration			
2	Input / Output			
5	Output / Input			
1,3,4,6	Ground			

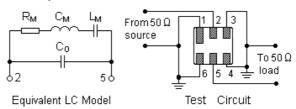
Sign	Data (unit: mm)	Sign Data (unit: mm)		
Α	1.9	Е	1.2	
В	0.64	F	3.8	
С	1.0	G	3.8	
D	1.27			

#### 2.Marking

HR433.92D

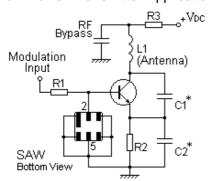
Laser Marking

#### 3. Equivalent LC Model and Test Circuit

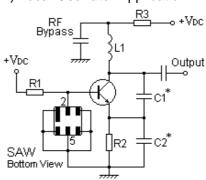


#### **4.Typical Application Circuits**

#### 1) Low-Power Transmitter Application



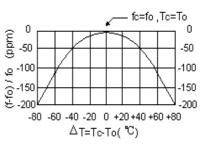
#### 2) Local Oscillator Application



#### 5. Typical Frequency Response

## 

### **6.Temperature Characteristics**



The curve shown above accounts for resonator contribution only and does not include oscillator temperature characteristics.

#### 7.Performance

#### 7-1.Maximum Ratings

Rating	Value	Unit	
CW RF Power Dissipation	Р	0	dBm
DC Voltage Between Terminals	$V_{ m DC}$	±30	V
Storage Temperature Range	$T_{ m stg}$	-40 to +85	
Operating Temperature Range	$T_{A}$	-10 to +60	

#### 7-2. Electronic Characteristics

	Characteristic	Sym	Minimum	Typical	Maximum	Unit
Center Frequency (+25 )	Absolute Frequency	f <sub>C</sub>	433.845		433.995	MHz
	Tolerance from 433.920 MHz	$\Delta f_{C}$		± 75		kHz
Insertion Loss		ΙL		1.5	2.2	dB
Quality Factor	Unloaded Q	$Q_{U}$		8,800		
	50 Ω Loaded Q	$Q_L$		1,400		
Temperature Stability	Turnover Temperature	T <sub>0</sub>	25		45	
	Turnover Frequency	$f_0$		f <sub>C</sub>		kHz
	Frequency Temperature Coefficient	FTC		0.032		ppm/ <sup>2</sup>
Frequency Aging Absolute Value during the First Year		fA		10		ppm/yr
DC Insulation Resistance Between Any Two Terminals			1.0			ΜΩ
RF Equivalent RLC Model	Motional Resistance	R <sub>M</sub>		19	29	Ω
	Motional Inductance	L <sub>M</sub>		61.1372		μН
	Motional Capacitance	См		2.2027		fF
	Shunt Static Capacitance	C <sub>0</sub>	1.9	2.2	2.5	pF

(i) CAUTION: Electrostatic Sensitive Device. Observe precautions for handling!

#### C 2003. All Rights Reserved.

- 1. The center frequency,  $f_C$ , is measured at the minimum IL point with the resonator in the 50 test system.
- Unless noted otherwise, case temperature T<sub>C</sub> = +25°C±2°C.
- Frequency aging is the change in f<sub>C</sub> with time and is specified at +65°C or less. Aging may exceed the specification for prolonged temperatures above +65°C. Typically, aging is greatest the first year after manufacture, decreasing in subsequent years.
- Turnover temperature, T<sub>0</sub>, is the temperature of maximum (or turnover) frequency, f<sub>0</sub>. The nominal frequency at any case temperature, T<sub>C</sub>, may be calculated from: f = f<sub>0</sub> [1 FTC (T<sub>0</sub> T<sub>C</sub>)<sup>2</sup>].
- 5. This equivalent RLC model approximates resonator performance near the resonant frequency and is provided for reference only. The capacitance C<sub>0</sub> is the measured static (nonmotional) capacitance between the two terminals. The measurement includes case parasitic capacitance.
- 6. Derived mathematically from one or more of the following directly measured parameters: f<sub>C</sub>, IL, 3 dB bandwidth, f<sub>C</sub> versus T<sub>C</sub>, and C<sub>0</sub>.
- The specifications of this device are based on the test circuit shown above and subject to change or obsolescence without notice.
- 8. Typically, equipment utilizing this device requires emissions testing and government approval, which is the responsibility of the equipment manufacturer.
- 9. Our liability is only assumed for the Surface Acoustic Wave (SAW) component(s) per se, not for applications, processes and circuits implemented within components or assemblies.
- 10. For questions on technology, prices and delivery, please contact our sales offices or e-mail <a href="mailto:sales@hoperf.com">sales@hoperf.com</a>.